

5" and 7"
"S" Series Layout

5" and 7" "S" Series include all required components for a 1-camera installation. Other cameras & cables sold separately.

## **Wire Connection Key:**

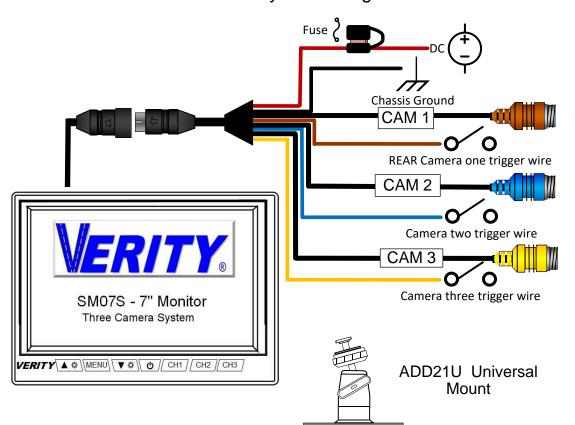
Red wire to Ignition hot (+) 10-24v. DC

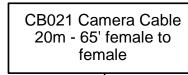
Black wire to GND (-)

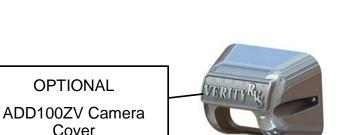
CAM 1 - Rear camera (Primary) Brown 4-pin connector- trigger wire

CAM 2 - (Suggested Right-side) Blue 4-pin connector - trigger wire Preset with 3 second delay for turn signals

CAM 3 - (Suggested Left-side) Yellow trigger wire for to 2nd turn signal Preset with 3 second delay for turn signals







C001S Camera

VERITY COO1S

574-807-6002 www.veritysafe.com All rights reserved. NOTICE

Diagram is for reference purpose only.

Subject to change without notice. Not to Scale.

7/2023

Systems SM05S and SM07S Supports up to 3 cameras